NEOZED DO fuse-links aM 400/440VAC

LOW VOLTAGE IEC FUSES

DIN LV FUSE-LINKS DO



The D0 fuse-system is installed in motor circuit protection, where fuse-links are accessible to non trained persons and can also be replaced by them.

The system is the most modern of the screw systems and designed for 400VAC/440VAC networks.

Type "aM" fuse-links are partial-range breaking capacity fuse-links, used to protect motor circuits as they are strongly current-limiting and have low power losses.

They limit and cut off short circuit currents from 6.3 times In up to their nominal breaking capacity.

TECHNICAL DATA OVERVIEW

Voltage Range AC	400 440 VAC
Ampere Range (A)	20 35 A
Speed/Characteristic	аМ
I.R. AC (IEC)	50 kA
Product Size	D02

FEATURES & BENEFITS

- Insulated body suitable for high mechanical and thermal impacts
- Top and bottom contacts made of nickel plated or silver plated copper alloy
- Safe cut-off short circuits due to special design of fuse element
- Clear indication of operation condition due to coloured indicator un top contact
- Low power dissipation
- Optimized size
- · Resistant to aging

APPLICATIONS

• Motor circuit protection

STANDARDS

• DIN VDE 0636-3

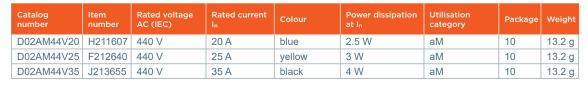




NEOZED DO fuse-links aM 400/440VAC

PRODUCT RANGE

Size D02 (E18) aM

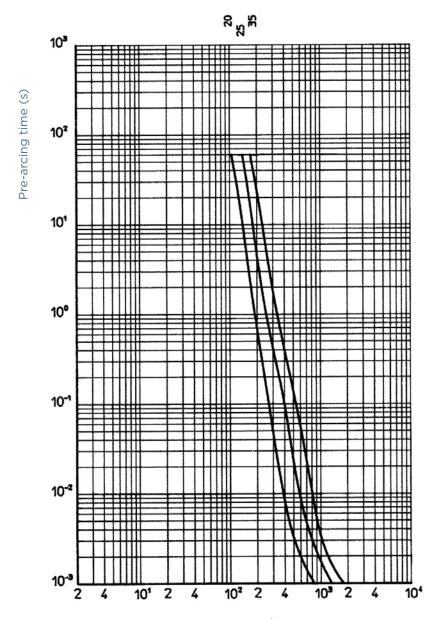




D02AM44V25

TIME CURRENT CHARACTERISTIC CURVES

NEOZED DO fuse-links aM 400/440VAC

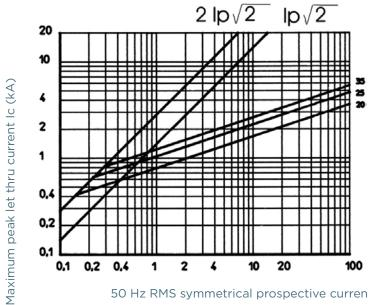


RMS value of pre-arcing/melting current (A) +- 10%

NEOZED DO fuse-links aM 400/440VAC

CUT-OFF CURRENT CHARACTERISTIC

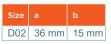
NEOZED DO fuse-links aM 400/440VAC



50 Hz RMS symmetrical prospective current Ip (kA)

DIMENSIONS





Dimensions in mm

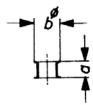
NEOZED Screw Caps



	Article Number	a	b
	01714.000000	29,5	23
	01715.000000	29,5	23
	01710.000000	31	25
	01711.000000	31	25
ı	01712.000000	37	40

Dimensions in mm

NEOZED Adapter Inserts



Article Number	a	b	
01705.000000	10	12	
01706.000000	10	16	
01707.000000	10	27	

Dimensions in mm

NEOZED DO fuse-links aM 400/440VAC

ACCESSORIES





01711.000200

01770.000200





01714.000201

01715.000201

Screw caps

Catalog number	Item number	Features	Package	Weight		
DO screw caps 400/440 VAC, 250 V DC porcelain, with removal grips						
01711.000200	T215044	D02, E18, 63A, with testing hole	20	18.5 g		
01712.000200	V215045	D03, M30x2, 100A, with testing hole	10	84 g		
01770.000200	F1033740	D01, E14, 16A, with testing hole	20	16.4 g		
DO Screw caps, plastic-design, with testing hole						
01714.000201	C1204926	D01, E14, 16A, with testing hole	20	11 g		
01715.000201	D1204927	D02, E18, 63A, with testing hole	20	11 g		

DO cartridge ring adapter inserts DO2 E18

Catalog number	Item number	Application	Features	Package	Weight		
DO cartridge ring adapter inserts DO2 (E18)							
01706.020000	S200668	For D02 fuse links	20A, blue	50	0.5 g		
01706.025000	R213524	For D02 fuse links	25A, yellow	50	0.6 g		
01706.035000	J216070	For D02 fuse links	35A, black	50	0.5 g		

Locking devices

Catalog number	Item number	Features	Design	Package	Weight
01715.800000	R214582	Locking cap for D02 E18 fuse-bases for authorized personal only (EVU)	-	5	14 g
01715.810000	Y215094	Locking cap for D02 E18 fuse-bases	-	5	13.7 g

Adapter inserts

Catalog number	Item number	Features	Package	Weight
01709.000000	P214028	Adapter for Size D02 fuse-links in Size D03 bases	25	1.3 g



01706.020000



01715.810000